# Robust Discoveries, Bright Future



Metals Investor Forum Corporate Presentation September 16, 2021

#### FORWARD-LOOKING STATEMENTS

Except for the statements of historical fact contained herein, the information presented in this presentation constitutes "forward-looking statements" within the meaning of the United States

Private Securities Litigation Reform Act of 1995 and "forward-looking information" within the meaning of applicable Canadian securities laws (together, "forward-looking statements") concerning
the business, operations, plans and condition of Azimut Exploration Inc. ("Azimut"), and no assurance can be given that the estimates and assumptions will be realized. Forward looking statements are
statements that are not historical facts and are generally, but not always, identified by the words "expects", "plans", "anticipates", "believes", "intends", "estimates", "projects", "potential", "scheduled"
and similar expressions or variations (including negative variations), or that events or conditions "will", "would", "may", "could" or "should" occur including, without limitation, the view on the quality
and the potential of its assets. Although Azimut believes the expectations expressed in such forward-looking statements are based on reasonable assumptions, such statements involve known and
unknown risks, uncertainties and other factors and are not guarantees of future performance and actual results may accordingly differ materially from those in forward looking statements.

Azimut cautions that forward-looking statements involve known and unknown risks, uncertainties and other factors which may cause the actual plans, results, performance or achievements of Azimut to differ materially from any future plans, results, performance or achievements expressed or implied by the forward-looking statements. Such factors include, among others, mineral resources, total cash, administrative costs of Azimut differing materially from those anticipated; exploration expenditures differing materially from those anticipated; risks related to operations; risks related to the holding of mineral properties; risks related to partnership or other joint operations; actual results of current exploration activities; variations in mineral resources; delays in obtaining governmental approvals or financing or in the completion of exploration or development activities; uninsured risks; regulatory changes, defects in title; availability of personnel, materials and equipment; performance of equipment and processes relative to specifications and expectations; unanticipated environmental impacts; market prices; technological risks; capital requirements and operating risks associated with the operations or an expansion of the operations; fluctuations in metal prices and currency exchange rates; cash resources; inability to successfully complete new exploration or development projects, planned expansions or other projects within the timelines anticipated; adverse changes to market, political and general economic conditions or laws, rules and regulations; changes in project parameters; the possibility of cost overruns or unanticipated costs and expenses; accidents, labour disputes, community and stakeholder protests and other risks of the mining industry and risk of an undiscovered defect in title or other adverse claim. For additional information on risks, uncertainties and assumptions, please refer to Azimut's filings with the securities authorities, which are available on SEDAR at www.sedar.com. Although Azimut has attempted to identify important factors that could cause actual plans, actions, events or results to differ materially from those described in forward-looking statements, there may be other factors that cause plans, actions, events or results not to be as anticipated, estimated or intended. There can be no assurance that forward-looking statements will prove to be accurate, as actual plans, results and future events could differ materially from those anticipated in such statements. Accordingly, readers should not place undue reliance on forward-looking statements. In addition, forward-looking information herein is based on certain assumptions and involves risks related to the business and operations of Azimut. Forward-looking information contained herein is based on certain assumptions. Although Azimut has attempted to identify important factors that could cause plans, actions, events or results to differ materially from those described in forward-looking statements in this presentation, there may be other factors that cause plans, actions, events or results not to be as anticipated, estimated or intended. Azimut undertakes no obligation to update any of the forward-looking statements in this presentation, except as required by law.

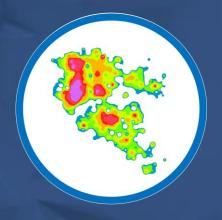


### Azimut in Québec, Canada

#### **Investment Thesis**







**Exploration Portfolio** 

One of the largest in Québec Focus on **gold** and **copper**.

**Elmer Discovery** 

Flagship gold project 100% owned

AZtechMine™

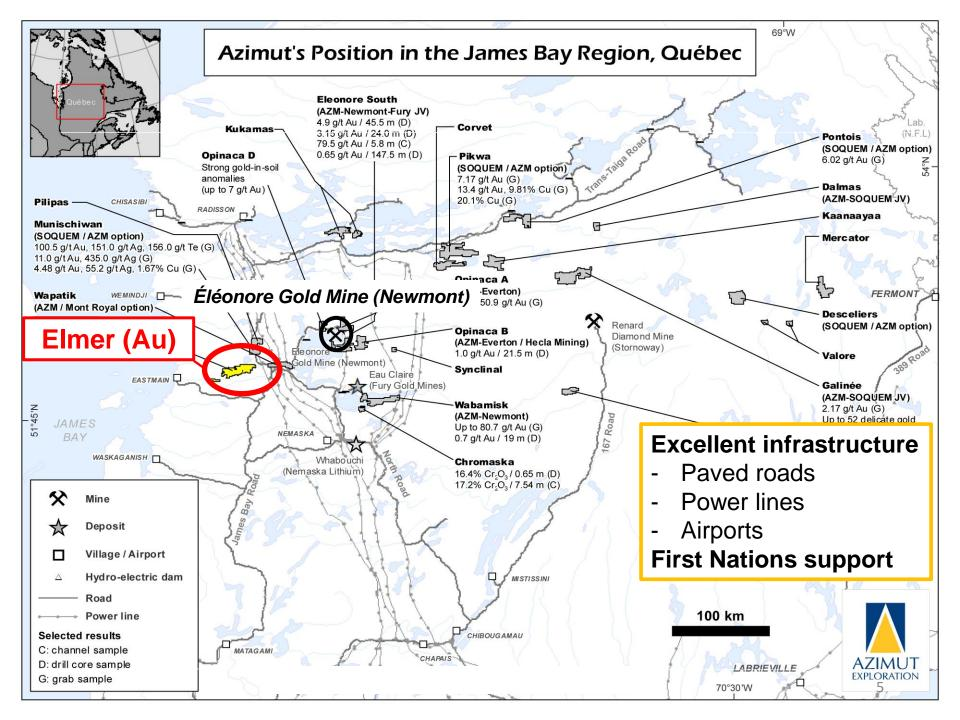
Efficient targeting through proven data analytics

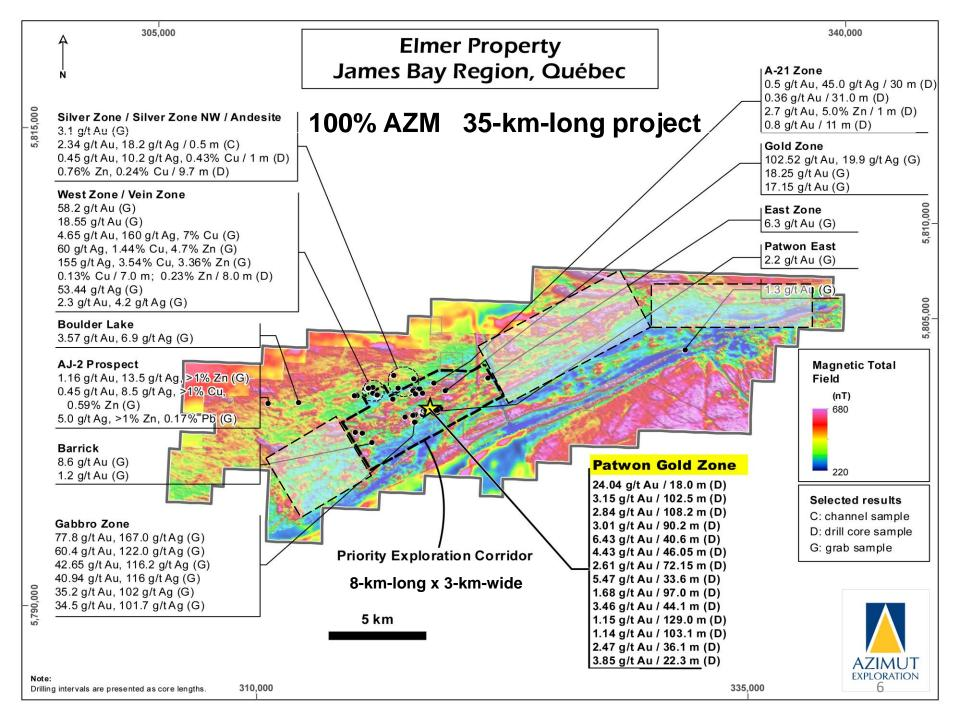


### **Corporate Highlights**

- AZM founded in 1986 81.7 M shares outstanding (87.3 M fd)
- Capital structure **never consolidated**Ownership:
  - 4% insiders
  - 27% Québec-based institutions
  - 39% large funds, corporate & individual investors
  - **30**% retail
- One of the lowest share dilution rates in the junior space
- \$30.0 M working capital, no debt







### **Elmer Gold Discovery**

# Best intersections over a 500 m strike and 450 m down dip:

- > 24.04 g/t Au over 18.0 m
- 3.15 g/t Au over 102.5 m
- 2.84 g/t Au over 108.2 m
- 3.01 g/t Au over 90.2 m
- 6.43 g/t Au over 40.6 m

True Thickness / Depth 17.1 m / - 240 m

62.6 m / - 30 m

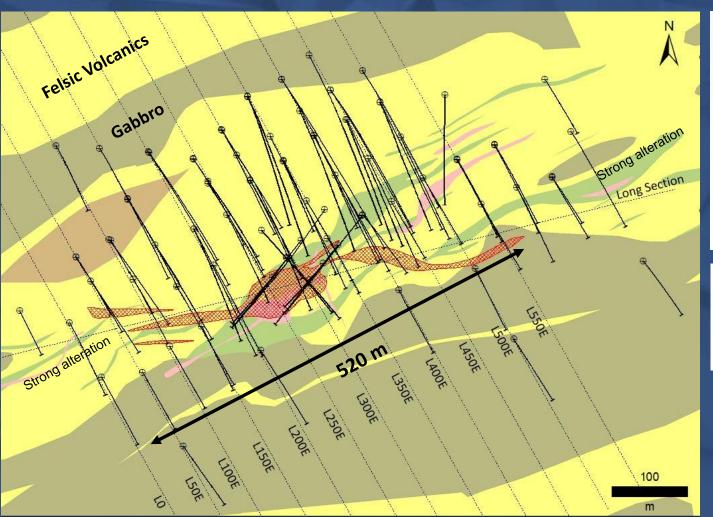
63.7 m / - 50 m

82.7 m / - 170 m

38.2 m / - 310 m



## **Elmer Gold Discovery**



- ⊕ Drillhole Collar
- → Drillhole Trace
- Mineralized Zones

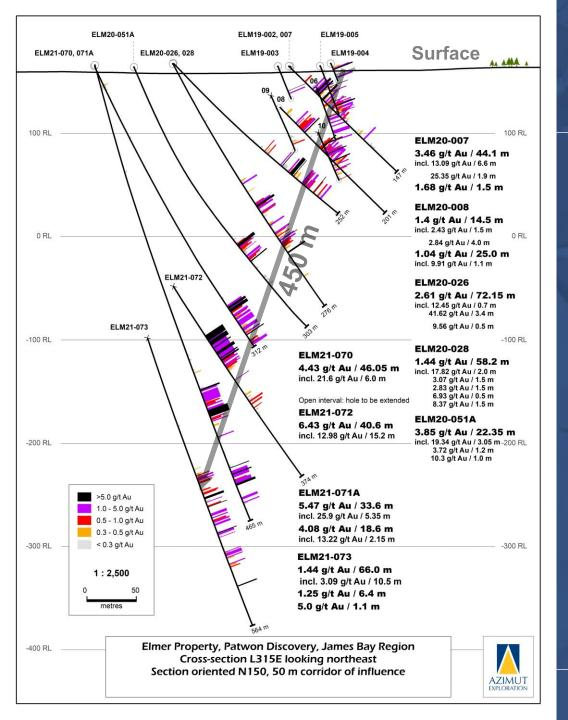
#### **Interpreted Lithology**

- Polygenic Conglomerate
  - Felsic-Intermediate Intrusive
- Gabbro
- Felsic Volcanic
- Mafic unit

Strike length: 520 m Vertical extent: 450 m Average true width: 35 m

(up to 80 m)

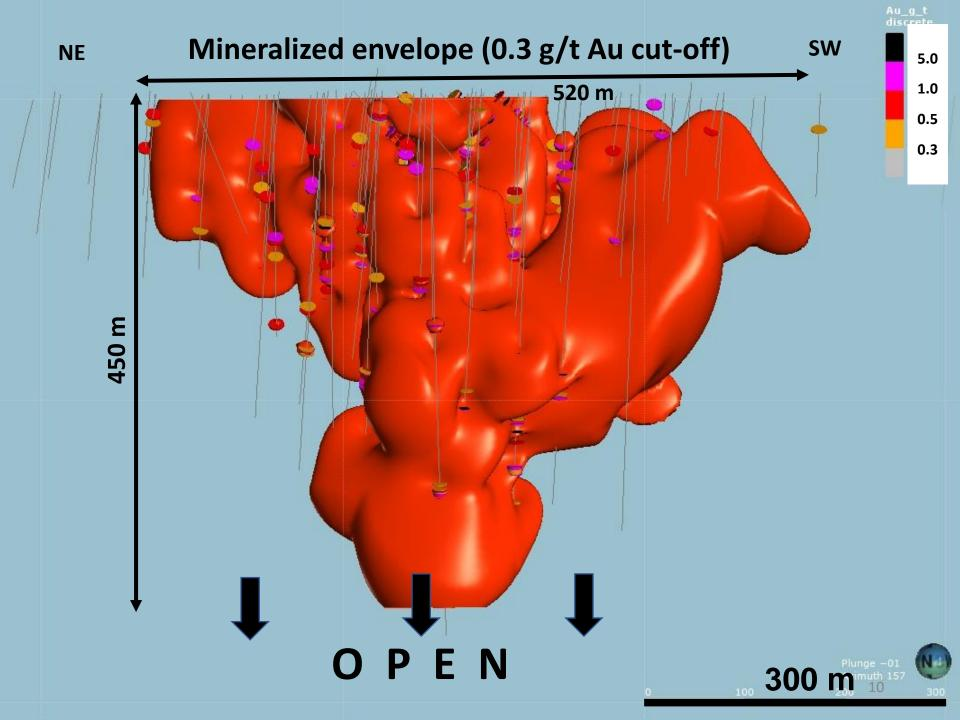




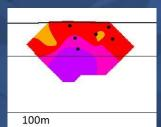
#### **Elmer**

- Simple, continuous, predictable geometry
- Minimum 450 m extension down dip
- > 35 m average true width
- Possible grade increase with depth





# Elmer: An Orebody in the Making



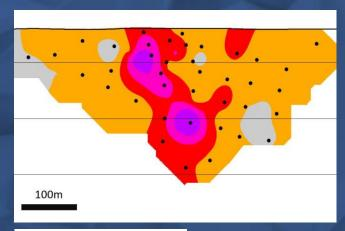
January 2020 Total: 996 m

#### **Pierce Points**

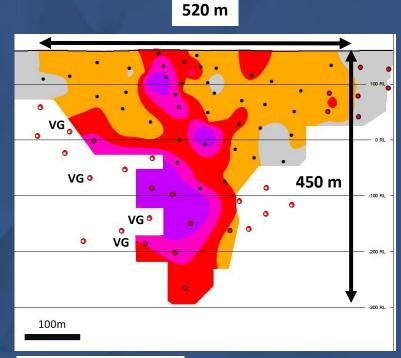
- 2021 Results
- Results pending
- Previously reported

#### **Grade Thickness**

- 150 412 g/t Au x m
- 100 150 g/t Au x m
- 50 100 g/t Au x m
- 10 50 g/t Au x m
- < 10 g/t Au x m



November 2020 Total: 11,500 m

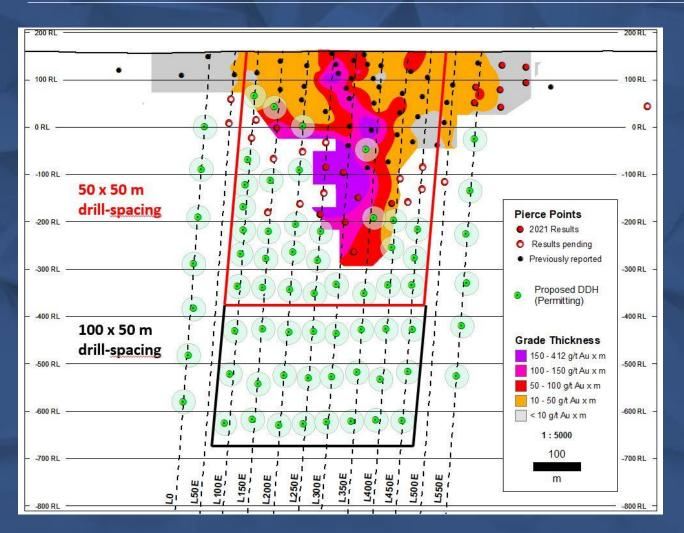


July 2021 Total: 22,800 m

**Looking NNW** 



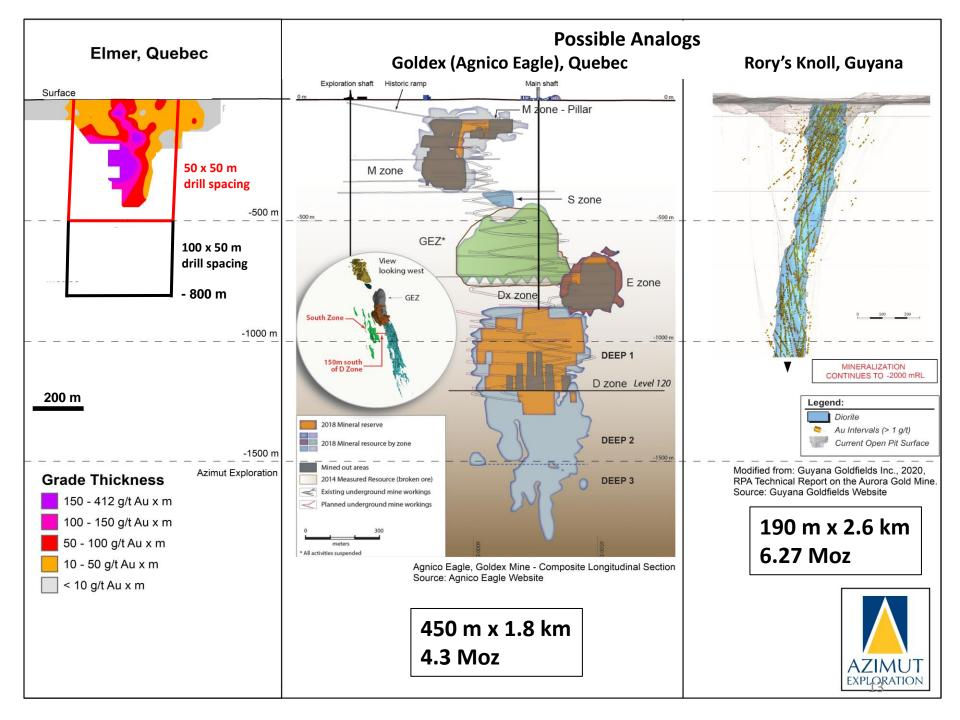
### **Expanding the Elmer Orebody: Next Steps**



Minimum of 14,000 m drill program

Starting date: Fall 2021





### **Expanding the Elmer Orebody: Next Steps**

2021 – 2022 Drilling Program (4th phase since Nov. 2019)

Minimum 20,000 m

- 1) Expand the Patwon Zone: 14,000 m
- 2) Discover comparable zones nearby: 6,000 m Integration of prospecting, till, mag, and IP data

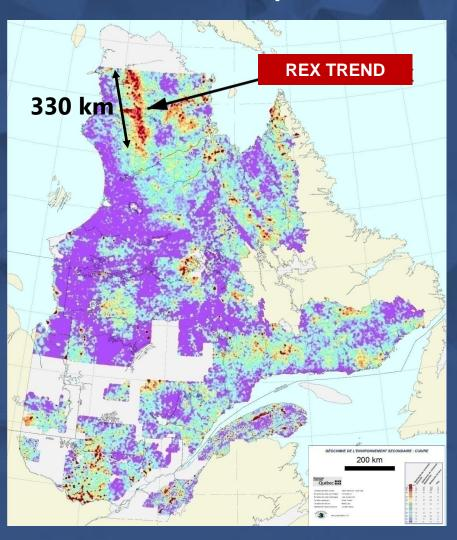
#### **Objectives**

- Advance toward the delineation of an initial 2 Moz+ gold resource
- Production of a 43-101 Report



### **Rex Trend – Giant Copper Footprint**

#### Unlock potential of a world-class target

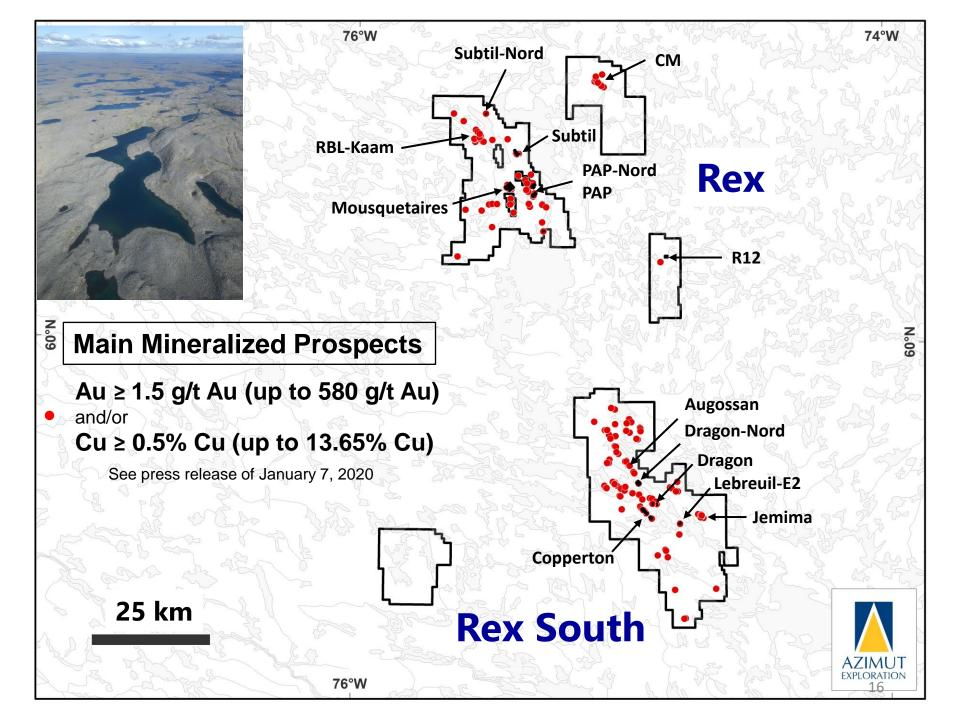


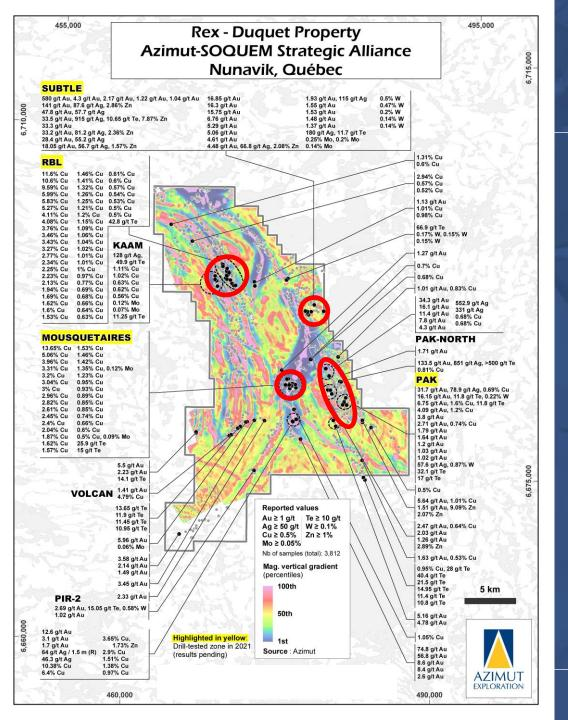
- 330 km by 30 to 50 km lake-bottom sediment anomaly
- Underexplored giant target
- >30 mineralized zones (Cu-Au)
- \$40 M option agreement with SOQUEM

Option1: \$16 million for 50% over 4 years Option 2: \$8 million per project for additional 10% (total of \$24 million) over 2 years

AZM operator








#### Rex

### Au, Ag, Cu

- 30 km long prospective corridor with numerous high-grade prospects
- 20 mineralized zones
- Grabs up to: 580 g/t Au, 915 g/t Ag, 13.65% Cu
- Drilling (2,152 m, 7 holes, results pending)



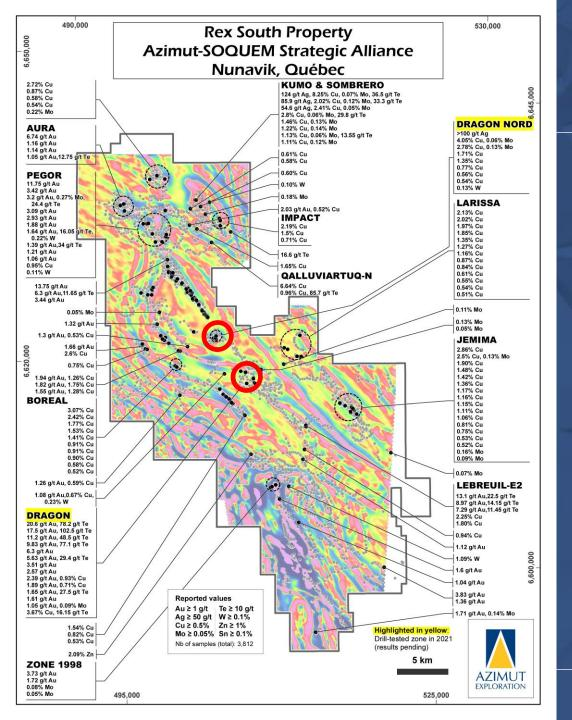


#### **Rex South**

#### Au, Ag, Cu, W, REE

- > 15 km by 5 km intrusive complex
- ± 60 km cumulative length of mineralized zones and highly prospective targets
- Grabs up to: 47.2 g/t Au,
  124 g/t Ag, 102.5g/t Te,
  9.28% Cu, 4.72% W,
  7.53% Sn
- Drilling: 5 holes, 738 m (results pending)






#### **Rex South**

#### Au, Ag, Cu, W, REE

- > 15 km by 5 km intrusive complex
- ± 60 km cumulative length of mineralized zones and highly prospective targets
- Grabs up to: 47.2 g/t Au,
  124 g/t Ag, 102.5g/t Te,
  9.28% Cu, 4.72% W,
  7.53% Sn
- Drilling: 5 holes, 738 m (results pending)







### 2021-2022 Outlook

### \$16 M planned exploration budget

> ELMER (Au)

\$10.0 M

Drilling >20,000 m

Partner-funded

\$5.5 M

Rex & Rex South (Cu-Au) Munischiwan (Cu-Au) Wapatik (Au)



### **Azimut**

# Strong Organic Growth

- Elmer: A growing gold discovery
- Excellent financial position
- Strategic partnerships with SOQUEM
- Rex Trend: The next copper district in Québec?



