

FORWARD-LOOKING STATEMENTS

Except for the statements of historical fact contained herein, the information presented in this presentation constitutes "forward-looking statements" within the meaning of the United States
Private Securities Litigation Reform Act of 1995 and "forward-looking information" within the meaning of applicable Canadian securities laws (together, "forward-looking statements") concerning
the business, operations, plans and condition of Azimut Exploration Inc. ("Azimut"), and no assurance can be given that the estimates and assumptions will be realized. Forward looking statements are
statements that are not historical facts and are generally, but not always, identified by the words "expects", "plans", "anticipates", "believes", "intends", "estimates", "projects", "potential", "scheduled"
and similar expressions or variations (including negative variations), or that events or conditions "will", "would", "may", "could" or "should" occur including, without limitation, the view on the quality
and the potential of its assets. Although Azimut believes the expectations expressed in such forward-looking statements are based on reasonable assumptions, such statements involve known and
unknown risks, uncertainties and other factors and are not guarantees of future performance and actual results may accordingly differ materially from those in forward looking statements.

Azimut cautions that forward-looking statements involve known and unknown risks, uncertainties and other factors which may cause the actual plans, results, performance or achievements of Azimut to differ materially from any future plans, results, performance or achievements expressed or implied by the forward-looking statements. Such factors include, among others, mineral resources, total cash, administrative costs of Azimut differing materially from those anticipated; exploration expenditures differing materially from those anticipated; risks related to operations; risks related to the holding of mineral properties; risks related to partnership or other joint operations; actual results of current exploration activities; variations in mineral resources; delays in obtaining governmental approvals or financing or in the completion of exploration or development activities; uninsured risks; regulatory changes, defects in title; availability of personnel, materials and equipment; performance of equipment and processes relative to specifications and expectations; unanticipated environmental impacts; market prices; technological risks; capital requirements and operating risks associated with the operations or an expansion of the operations; fluctuations in metal prices and currency exchange rates; cash resources; inability to successfully complete new exploration or development projects, planned expansions or other projects within the timelines anticipated; adverse changes to market, political and general economic conditions or laws, rules and regulations; changes in project parameters; the possibility of cost overruns or unanticipated costs and expenses; accidents, labour disputes, community and stakeholder protests and other risks of the mining industry and risk of an undiscovered defect in title or other adverse claim. For additional information on risks, uncertainties and assumptions, please refer to Azimut's filings with the securities authorities, which are available on SEDAR at www.sedar.com. Although Azimut has attempted to identify important factors that could cause actual plans, actions, events or results to differ materially from those described in forward-looking statements, there may be other factors that cause plans, actions, events or results not to be as anticipated, estimated or intended. There can be no assurance that forward-looking statements will prove to be accurate, as actual plans, results and future events could differ materially from those anticipated in such statements. Accordingly, readers should not place undue reliance on forward-looking statements. In addition, forward-looking information herein is based on certain assumptions and involves risks related to the business and operations of Azimut. Forward-looking information contained herein is based on certain assumptions. Although Azimut has attempted to identify important factors that could cause plans, actions, events or results to differ materially from those described in forward-looking statements in this presentation, there may be other factors that cause plans, actions, events or results not to be as anticipated, estimated or intended. Azimut undertakes no obligation to update any of the forward-looking statements in this presentation, except as required by law.



Azimut in Quebec, Canada

Investment Thesis



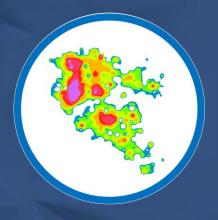
Exploration Portfolio

Largest in Quebec Focus on **gold** and **copper**.



Elmer Discovery

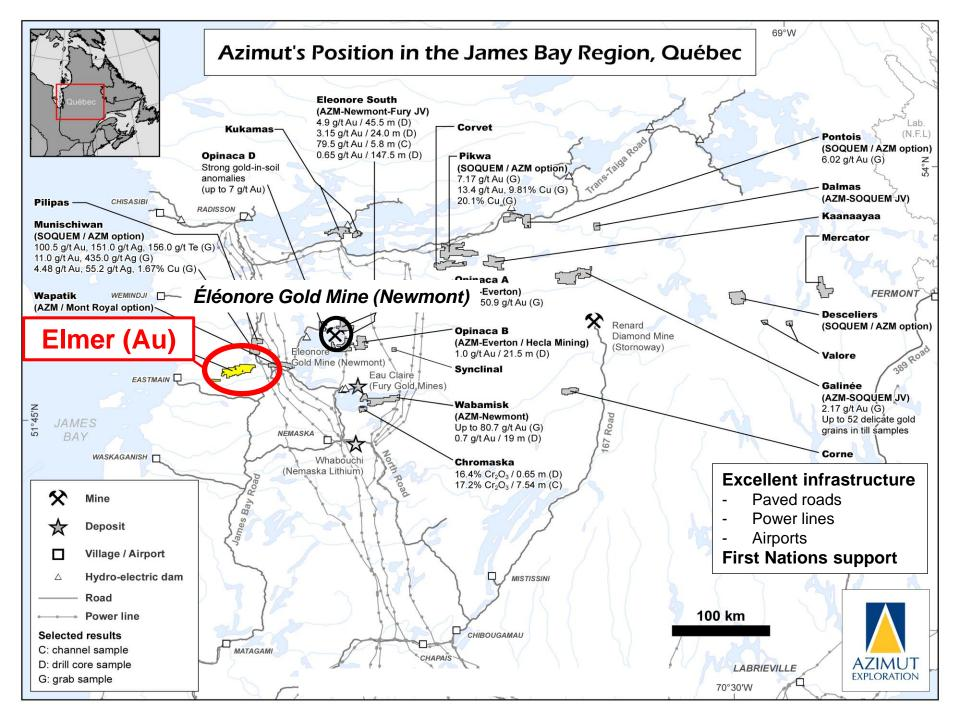
Flagship gold project

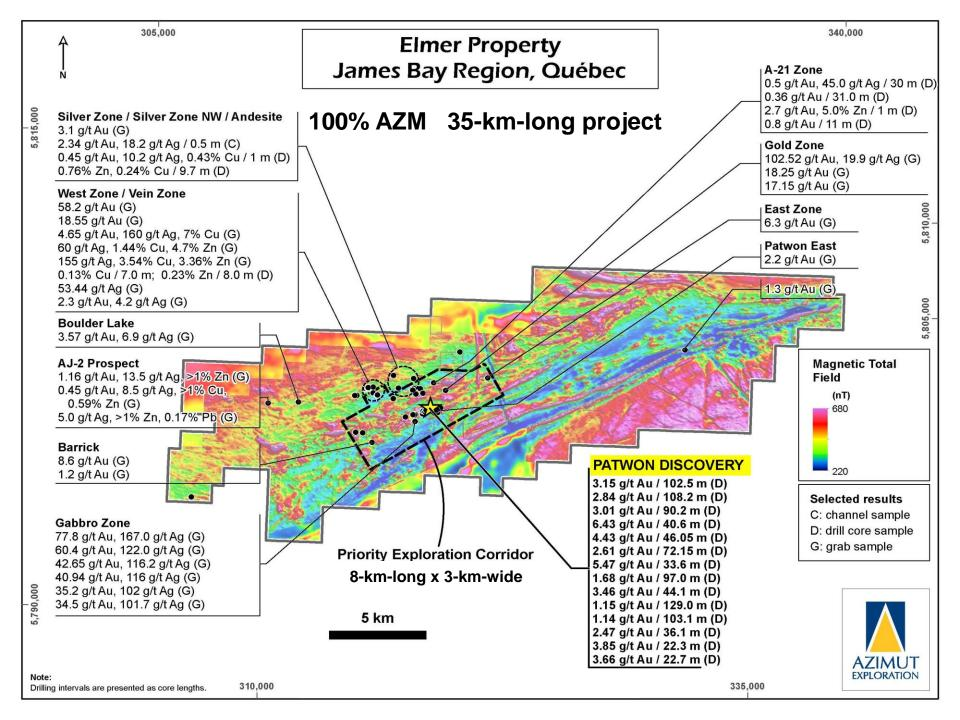


AZtechMine™

Efficient targeting through proven data analytics







2021 Drilling Program: 15,000 m 60 holes

- 1) Expand the Patwon Zone 10,000 m (30 holes)
- 2) Discover comparable zones nearby 5,000 m (30 holes)

Objective

Advance toward the delineation of a2 Moz+ gold resource



PATWON ZONE

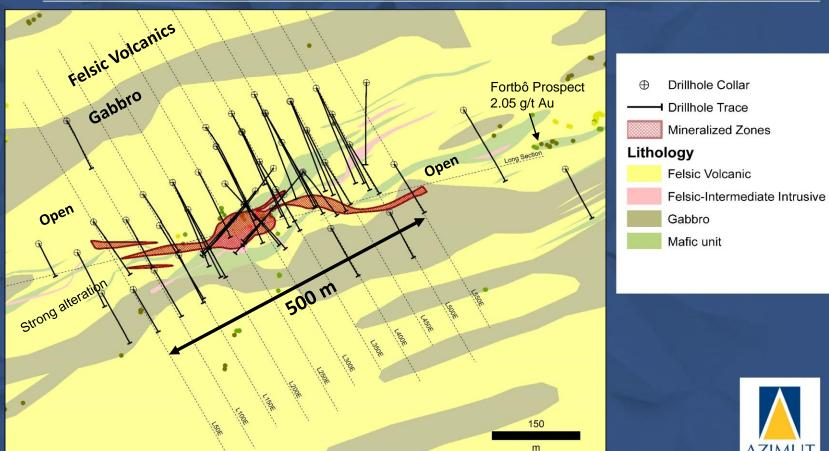
- Drilling grid on 50-metre centres
- 11 drilling fences, 44 holes
- > Strike length: 500 metres
- Vertical extent: 400 metres
- > Average true width: 35 metres, up to 80 m



Milestones

- 2018 Property acquisition through map staking and first field visit
- 2019 Prospecting, stripping996 m / 7 holes
- **2020** 10,515 m / 55 holes
- **2021** 15,000 m / 60 holes (in progress) 20,000 m (planned)











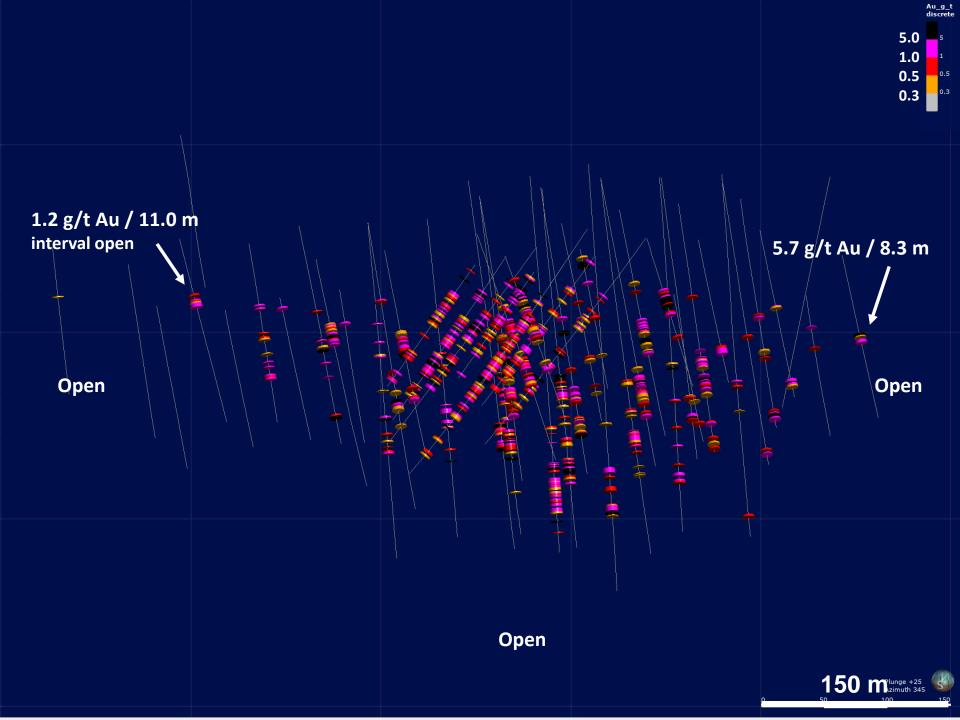
Extensional quartz vein with native gold and tourmaline selvages at 16.2 m: **28.7 g/t Au / 0.50 m** (Hole #004)

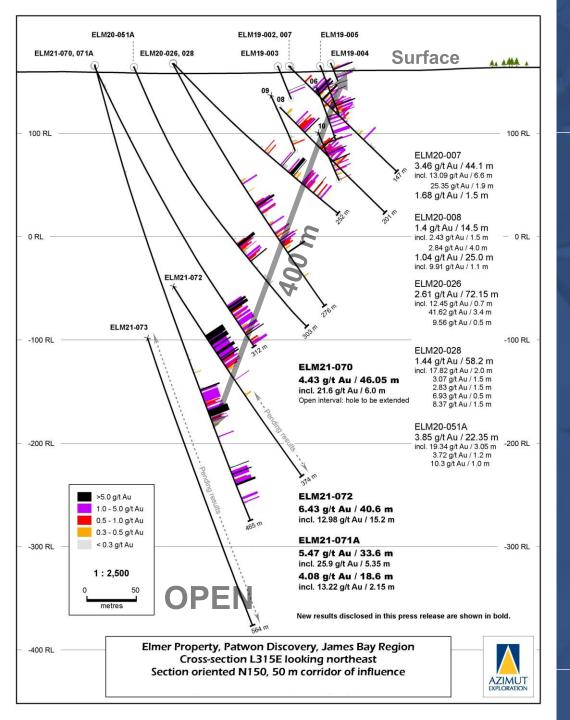


Pyrite stringers with native gold in a felsic intrusion at 70.7 m: **121.0 g/t Au / 0.50 m** (Hole #006)



Massive to semi-massive pyrite lenses in felsic volcanics at 158.8 m: 17.8 g/t Au / 2.0 m (Hole #028)

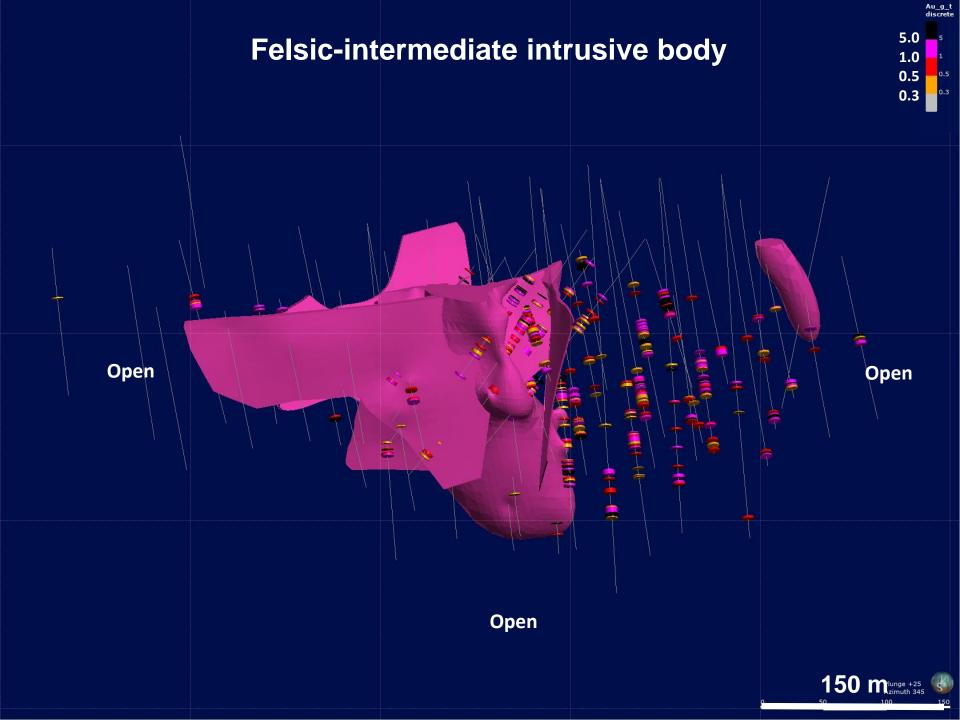


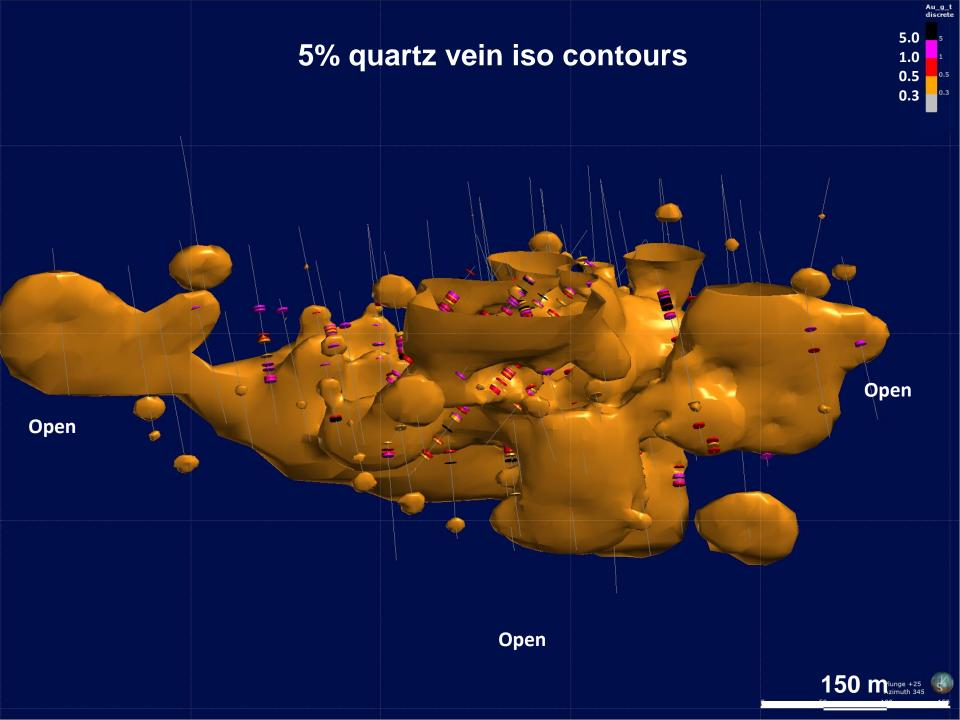


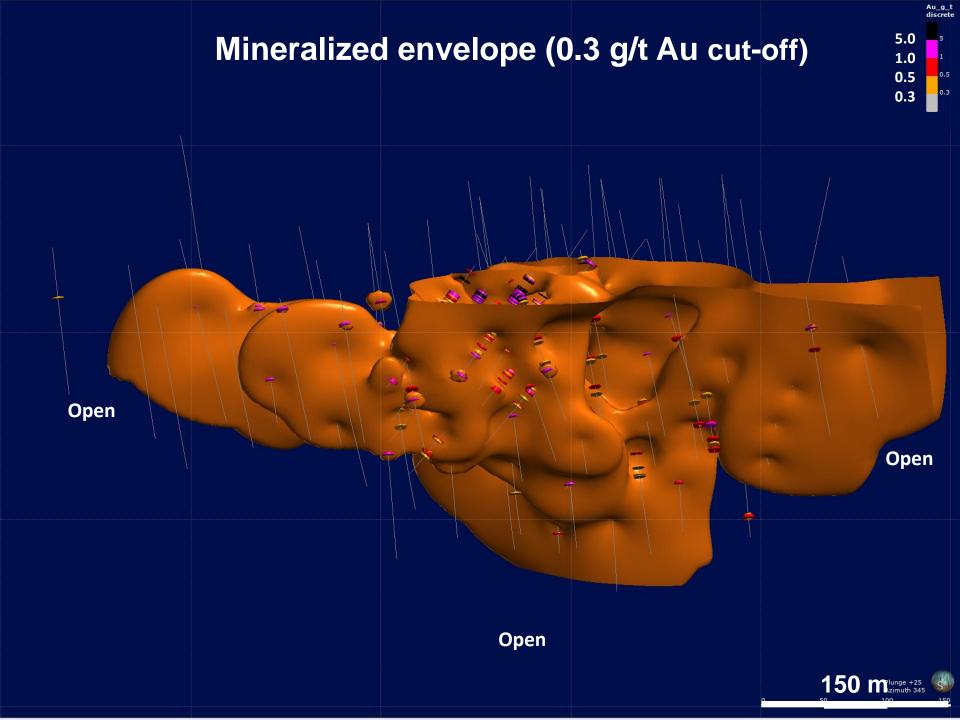
Elmer

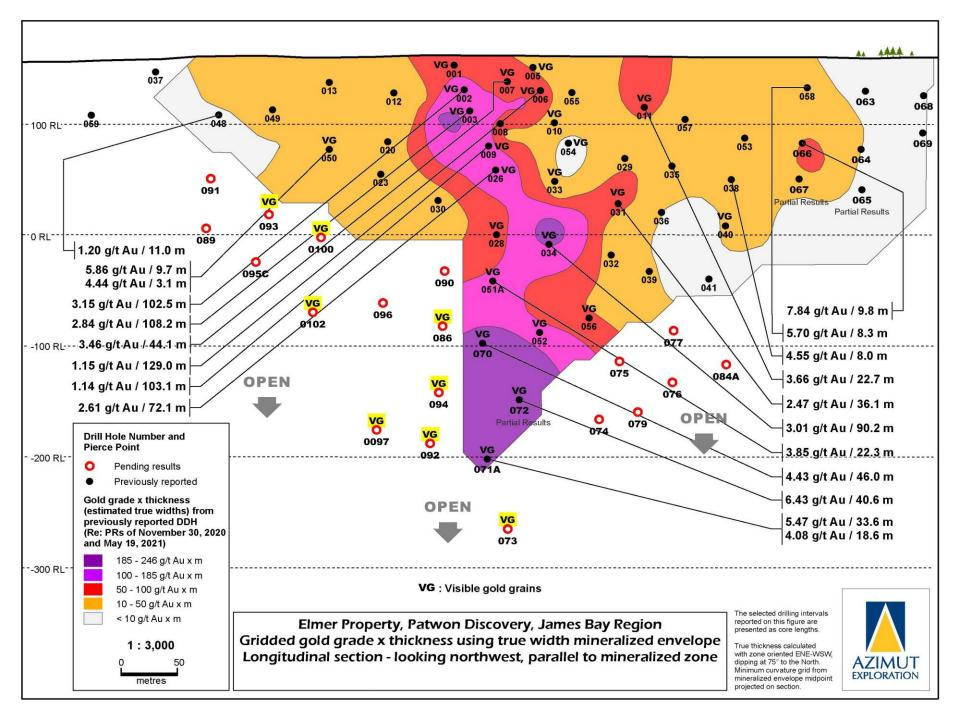
- Simple, continuous, predictable geometry
- Minimum 400 m extension along dip
- 36 m average true width
- Possible grade increase with depth

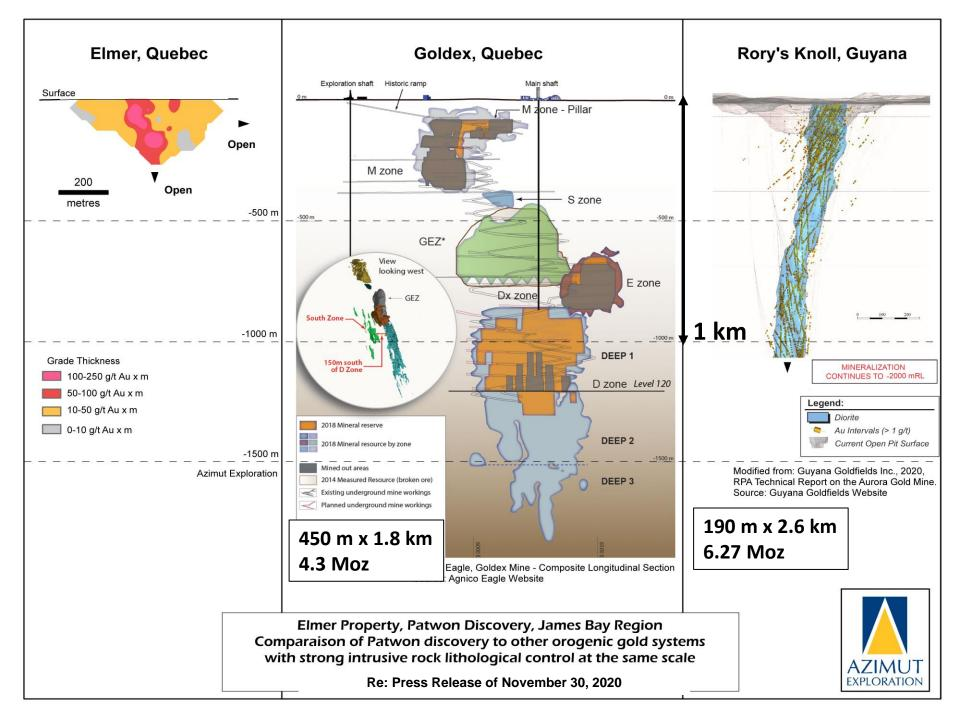












Patwon Zone

A Strong Gold Discovery with Clear Growth Potential

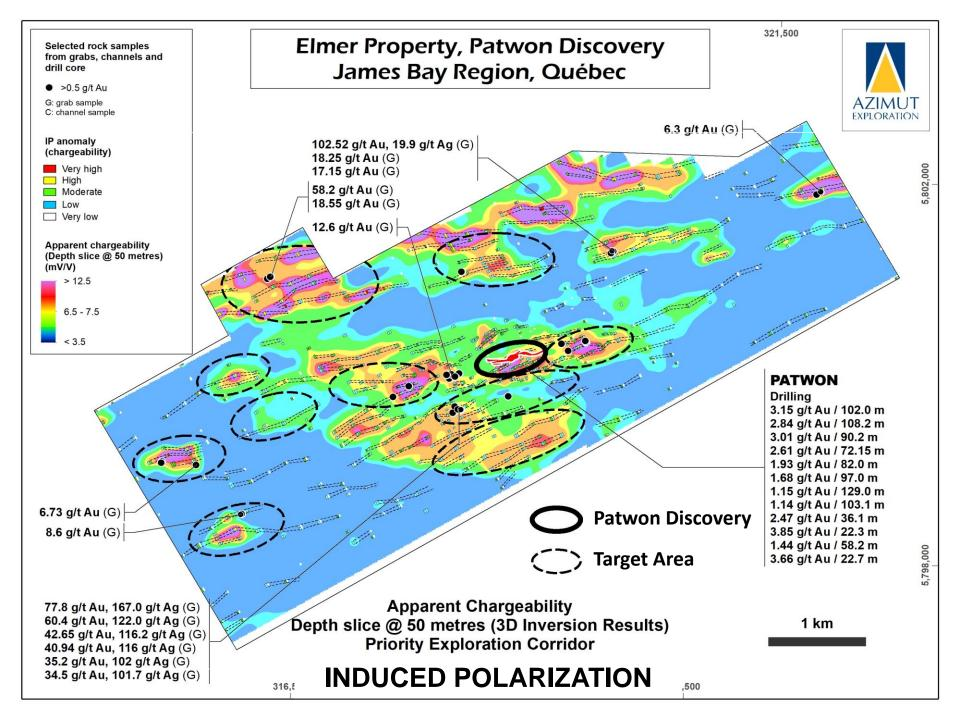
- Wide, consistent, predictable mineralized body
- Robust vertical central ore shoot: Grade x thickness > 50 up to 250
- No internal folding, no crosscutting barren dykes
- Excellent gold recoveries based on initial metallurgical tests
- Possible kilometric-scale vertical extent (>1.0 km)

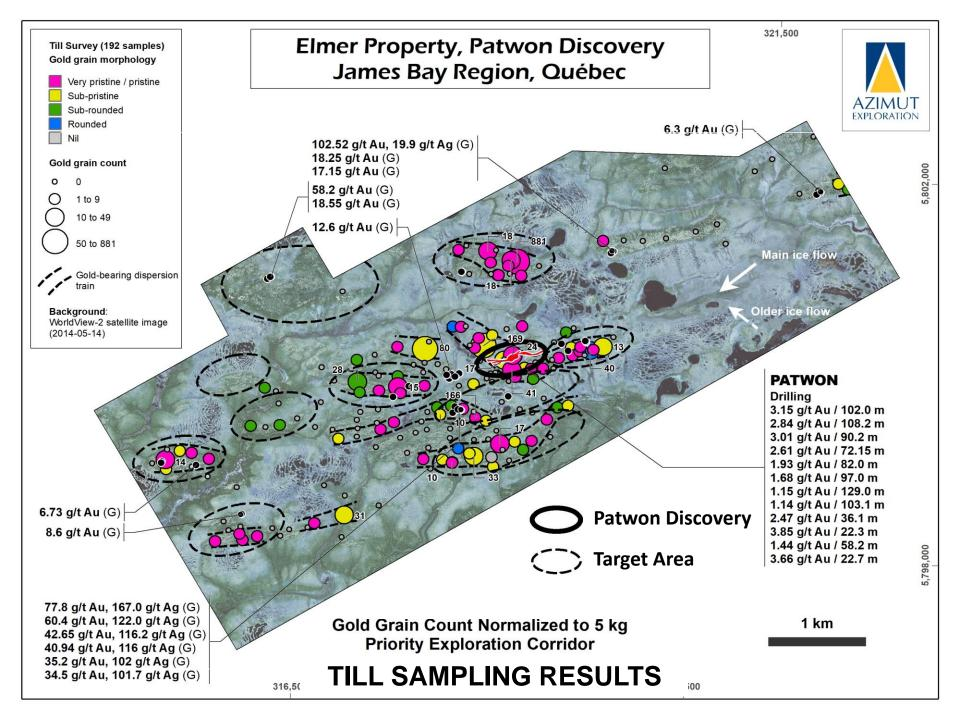


Upside Potential: 10 new target areas

- Within the 8-km-long by 3-km-wide priority corridor
- Targets with a minimum 12 km of cumulative strike length combining:
- High-grade undrilled gold prospects
- Extensive Induced Polarization ("IP") anomalies
- High gold counts & pristine gold grains in till
- Extensive shear structures & favourable geology







Corporate Highlights

- AZM founded in 1986 **69.2 M** shares outstanding (70.8 M fd)
- Capital structure never consolidated Float: ~ 23 M shares
 Ownership:
 - 5% insiders
 - 31% Quebec-based institutions
 - 28% corporate & private investors
- One of the lowest share dilution rates in the junior space
- \$6.0 million working capital, no debt



Corporate Highlights

- Holder of the largest exploration portfolio in Quebec
- Core business since 2003: Predictive modelling applied to mineral exploration alongside partnership development
- Discovery of 500+ mineral prospects as a direct result of Azimut's proprietary targeting methodology (AZtechMineTM)
- 32 partnership agreements (Rio Tinto, Newmont, IAMGOLD, Hecla, SOQUEM, etc.)



LEADING EXPLORATION PORTFOLIO IN QUEBEC

Rex South (Cu-Au)

Rex (Cu-Au)

Azimut-SOQUEM James Bay Strategic Alliance

Munischiwan (Au, Ag, Cu) Pikwa (Au, Cu, Co, Mo)

Pontois (Au)

Dalmas (Au) **Galinée** (Au)

Desceliers (Au, Cu)

100% Azimut

Elmer (Au, Ag, Cu, Zn)

Duxbury (Au)

Kukamas (Cu-Au)

Opinaca D (Au)

Chromaska (Cr, PGE, Ni)

Corvet (Cu-Au)

Masta-2 (Cu-Au)

Kaanaayaa (Cu-Au, Cu-Ni)

Corne (Cu-Au)

Synclinal (Au)

Valore (Au)

Mercator (Cu, Cu-Ni-Co)

NCG (Cu, Au, Ag, W, REE)

North Rae (U)

500 km

Azimut-SOQUEM Nunavik Strategic Alliance

Rex-Duquet (Au, Ag, Cu, REE) Rex South (Au, Ag, Cu, W, REE) Nantais (Au, Ag, Cu, Zn)

Other JVs

Opinaca A (Au)
Opinaca B (Au)
Eleonore South (Au)
Wabamisk (Au)
Wapatik (Au-Cu)

Elmer (Au)

Montréal

Ag = Silver

Au = Gold

Co = Cobalt Cr = Chromium

Cu = Copper

PGE = Platinum group elements

REE = Rare earth elements

U = Uranium

W = Tungsten

Zn = Zinc



28 properties 11,938 claims 5,740 km²

2021 Outlook

> \$10 million planned exploration budget

ELMER (Au) 1st phase

\$5,200,000

Drilling 15,000 m

Munischiwan (Cu-Au)

\$500,000

Drilling 1,200 m

➤ Wapatik (Au, Cu)

\$600,000 *

Geophysics Geochemistry

Rex & Rex South (Au, Cu-Au) \$4,000,000 *

Drilling 4,200 m

*: Partner-funded



Elmer Discovery: Next Step (preliminary)

Expansion drilling: 20,000 m

Patwon Zone: 13,000 m of delineation drilling

- > Systematic drilling with 50-m and 100-m step outs down to 500 m
- Test the potential down to 800 m
- Collect data for conceptual study

Other targets: 7,000 m of follow-up drilling

Starting date: Fall 2021



Azimut

Strong Organic Growth

- Elmer: A growing gold discovery
- Excellent financial position
- Strategic partnerships
- Consistent news flow



